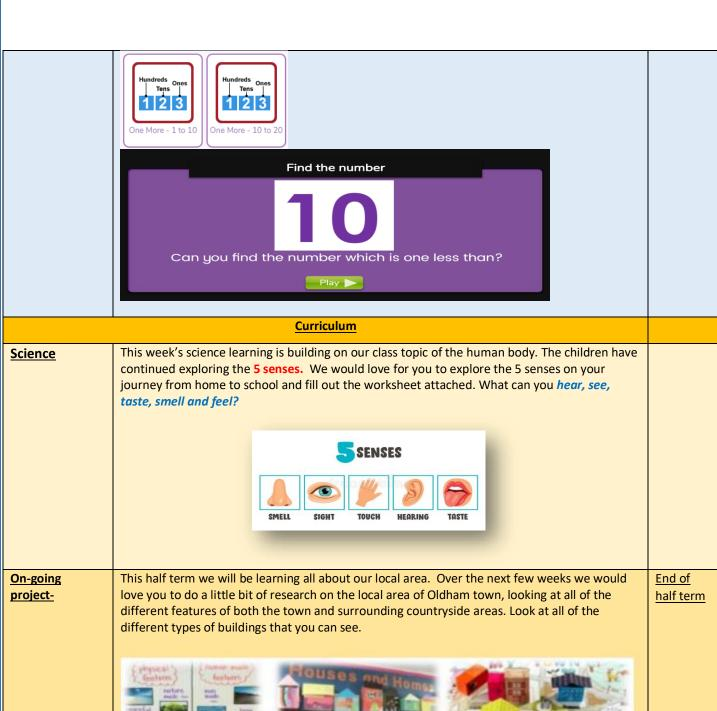
| | <u>English</u> | Completed by |
|-------------------|--|-----------------|
| Spelling/Phonics: | Please re-cap and revise all Phase 2 and Phase letters and sounds with your children. Practice the sounds together. Use the sound mats attached to practice these as often as you can. | <u> </u> |
| Reading: Writing: | Remember to read your reading book with a family member at least 3 times throughout the week. Try re-telling the story to check if your chid has understood what has happened in the story and see If they can remember any characters. This week, log onto the Oxford owl reading website and read the book 'The king and his wish' Use the link below to access the website: https://www.oxfordowl.co.uk/ Click on the 'My class Login' button Then, enter the details below for BOTH Class 3 and Class 4: My Class name: class3_GH Password: Greenhill1 Click on 'My Bookshelf' to access the book. Password: Greenhill1 Click on in itsten to the story using the audio option or they can read it themselves. After reading the story, encourage your child to have a go at the activities by clicking on the activity buttons at the top of the screen. We will be discussing this book in class next week. This week in Literacy we have been exploring the story 'The Three Billy Goats Gruff.' Using the | |
| | picture sheets below, your child could cut out the pictures and make a story book. We would love for your child to write a sentence about each of the pictures, re-telling the story to a family member. Remember to sound it out first, use your finger spaces and end your sentence with a full stop! The Three Billy Goats Gruff Maths: | |
| | | |
| <u>Maths</u> | This week's maths home learning has been set using purple mash. We would like you to complete the task shown below. Children need to find one more than the given number. This home learning links to our maths learning from last week where we learnt to find numbers that were one more or one less. You can find the task shown below by clicking on the '2do's' button at the top of the screen. | |





We would like you to showcase your learning in an exciting way. This could be creating your own map of your local area, drawing pictures of the town, houses or buildings, or even creating a 3D craft of one of the buildings in our local area.

Home Learning Year 1- WB: 21st September 2020


Home learning to be completed on a Wednesday afternoon and over the weekend. Return your learning to your class teacher on the following Monday morning.

Thank you Miss Hobson and Mrs Kausar

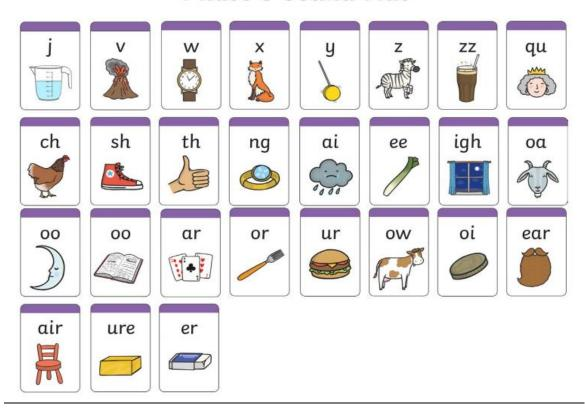
<u>Don't forget- we love seeing your home learning. You can always take a photo and email to school or tweet us! We are looking forward to seeing what you have been up to.</u>

<u>Literacy - Phonics</u>


Phase 2 Sound Mat





Phase 3 Sound Mat





<u>Literacy – Writing task.</u>











Science - Home learning

